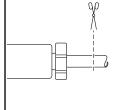
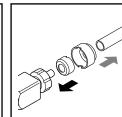
LOCTITE® INSTRUCTIONS FOR 97220 FEEDLINE KIT



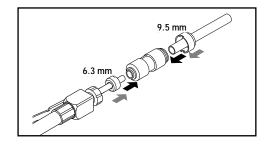
For viscous products, a feedtube adapter with a 9.5 mm product feedline is available.

- When mounting the feedtube adapter, the product feedline must be cut off. The contact of anaerobic products with the metal of a knife or other objects can cause curing and lead to malfunction of the dispensing valve. For anaerobic products, the dispensing valve must therefore be previously cleaned.
 - Cut off the product hose evenly with a knife, cutters or hose cutter approximately 13 cm from dispensing valve.
 - Slide the black caps on the 6.3 mm and 9.5 mm hoses.





 Firmly insert the 6.3 mm and 9.5 mm product hoses into the adapter.
Press on the black caps as protection against unintentional loosening of the feedline connections.



- Replace the 6.3 mm Reservoir Tank connector with the 9.5 mm connector.
- Prime the product feedline and adjust the dispensing quantity according to the appropriate instruction manual.



Loctite (Ireland) Ltd. Tallaght Business Park Whitestown Tallaght, Dublin 24, Ireland North American Group 1001 Trout Brook Crossing Rocky Hill, CT USA 06067